

Pick-up service



# MEET, ROBOCARD

••• JORDANS'S FIRST DIGITAL STAMPS LOYALTY PROGRAM

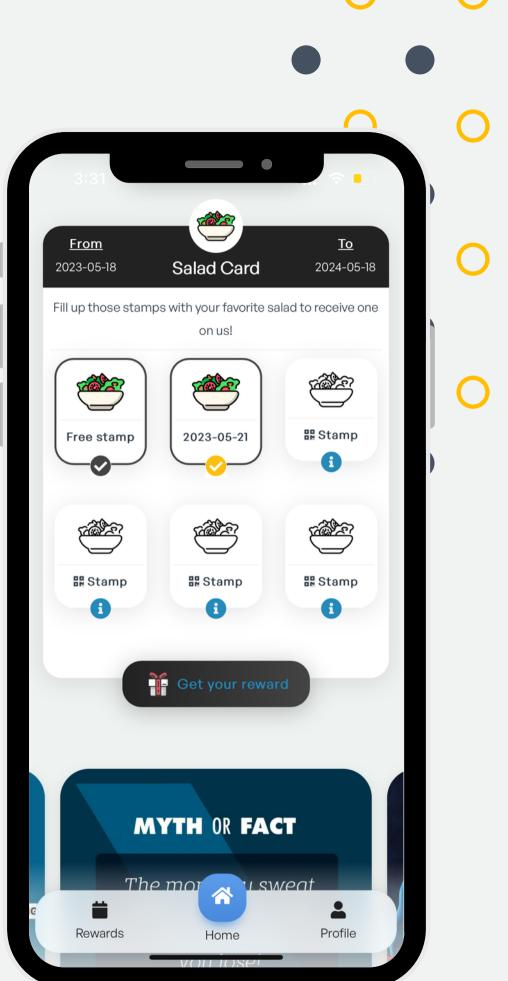



# PROBLEM STATEMENT

Businesses struggle to retain customers. Traditional loyalty programs are expensive and ineffective. Digital stamp cards are the future.

# ROBOCARD

A solution that enables merchants to customize their own loyalty system. Customers can access the program through WhatsApp, tracking their loyalty profile and redeeming rewards via unique QR codes that facilitate seamless stamp and gift validation.





# INTRODUCING **OUR IDEAL PROGRAM**

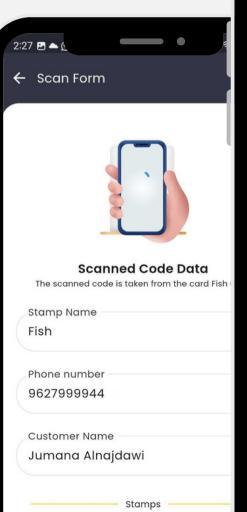



### **EASY TO USE**

Convenience and ease of use for customers.



Increased engagement and repeat business











### **MORE DATA**

### Improved data collection and personalization



Cost savings and operational efficiency



# MERCHANTS



Customize your template and marketing tools



Boost sales and award some stamps

Make your own rules




Treat your customers with your choice of gifts





# Digital Stamps



**CUSTOMERS SEAMLESSLY** STORE

# BECOME PART OF THE PROGRAM BY SIMPLY SCANNING A UNIQUE **QR CODE DISPLAYED AT THE**

# USERS



### **SIGN UP**

QR code redirects users to WhatsApp where a unique link is provided for them to get started



### **VIEW ACCOUNT**

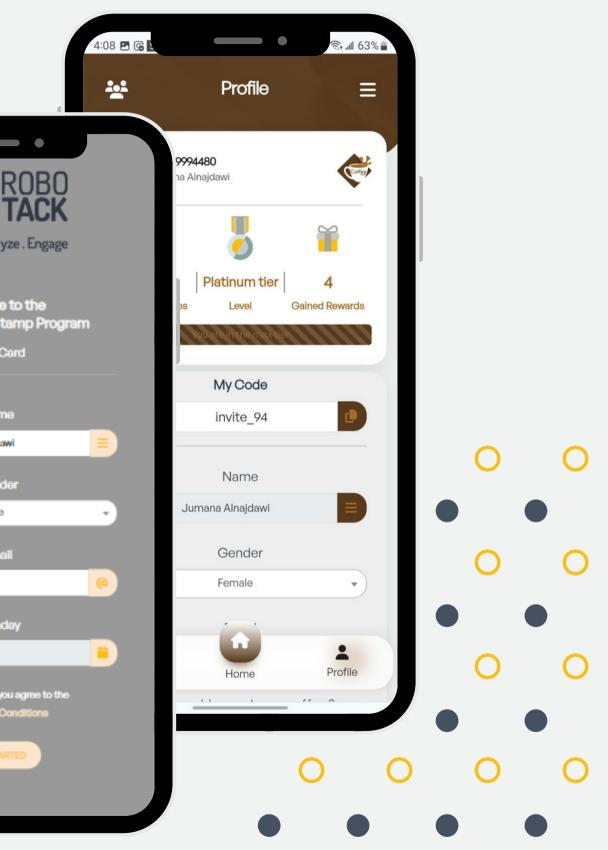
Users are able to update their information, earn, redeem, and explore their cards



# TIER TRACK

The system allows users to progress to higher tiers and enjoy more benefits

Monitor . Analy	6	I
Welcome Loyalty digital St	2	
RoboC	2	
Nam		
Amal Najda		
Gend	1	
Male		
Ema	1	
Birthd	1	
By proceeding, yo     Terms and O		
GET STAF	R	



# HOW IT WORKS?





### **SIGN UP**

Seamlessly sign up for the program by scanning a QR code and receiving a personalized link through WhatsApp



### **CLAIM A STAMP**

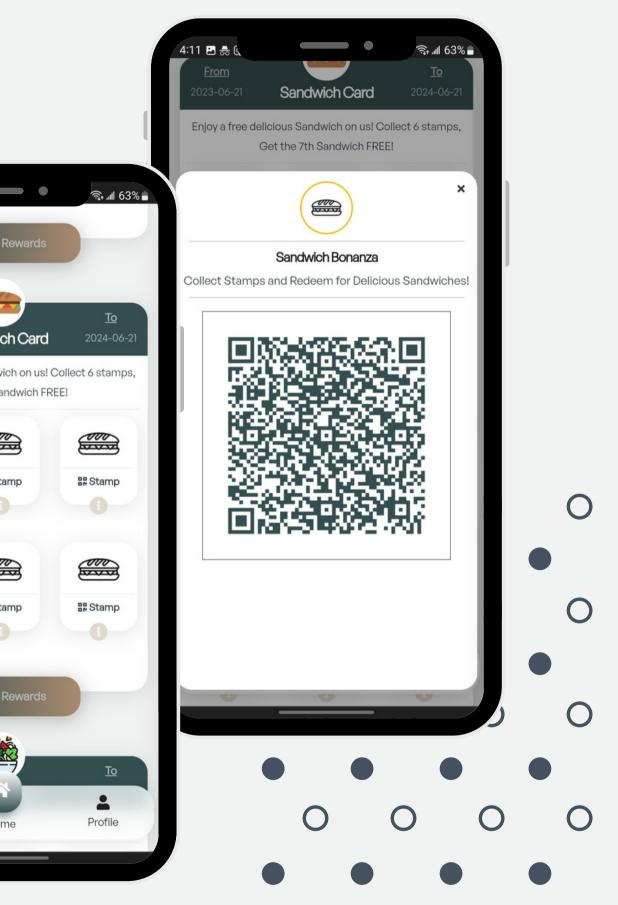
Pressing on the stamp to generate a QR code



### **CLAIM A REWARD**

Once they complete all stamps for a card, they will be allowed to get the reward you're offering

Available I From 2023-06-21 Sandwid Enjoy a free delicious Sandwi Get the 7th Sa It Stamp It Stamp It Stamp It Stamp	Erom 2023-06-21 Sandwid Enjoy a free delicious Sandwi Get the 7th Sa	Erom 2023-06-21 Sandwid Enjoy a free delicious Sandwi Get the 7th Sa Enjoy a free delicious Sandwi Get the 7th Sa Enjoy a free delicious Sandwi Get the 7th Sa	4:1	1 🖻 🌧 🔇	
2023-06-21 Sandwid Enjoy a free delicious Sandwi Get the 7th Sa	2023-06-21 Sandwid Enjoy a free delicious Sandwid Get the 7th Sandwid Get the 7th Sandwid HI Stamp HI Stamp HI Stamp	2023-06-21 Sandwid Enjoy a free delicious Sandwid Get the 7th Sandwid Enjoy a free delicious Sandwid Get the 7th Sandwid III Stamp III St			Available I
Get the 7th Sa	Get the 7th Sa	Get the 7th Sa			Sandwid
	Iff Stamp Iff Sta	Image: Stamp   Image: Stamp <th></th> <th></th> <th></th>			
BR Stamp BR Sta		i i i i i i i i i i i i i i i i i i i		ALL	A CONTRACTOR
	III Stamp III Sta	Erom		E Stamp	III Sta
	III Stamp III Sta	Erom			Con the second
El Stamp El Sta		From		## Stamp	# Sta
			ŀ		Available I
Available	Available	Rewards Hor		From	é
				Rewards	Hor
Erom	From				
III Stamp III St	0 0	From		# Stamp	H St
					Available I
Available	Available I	Rewards Hor		From	
				iii Rewards	Hor
Erom	From				




# GIVE YOUR EMPLOYEES ACCESS TO COUNT STAMPS



Download the merchant stamp app



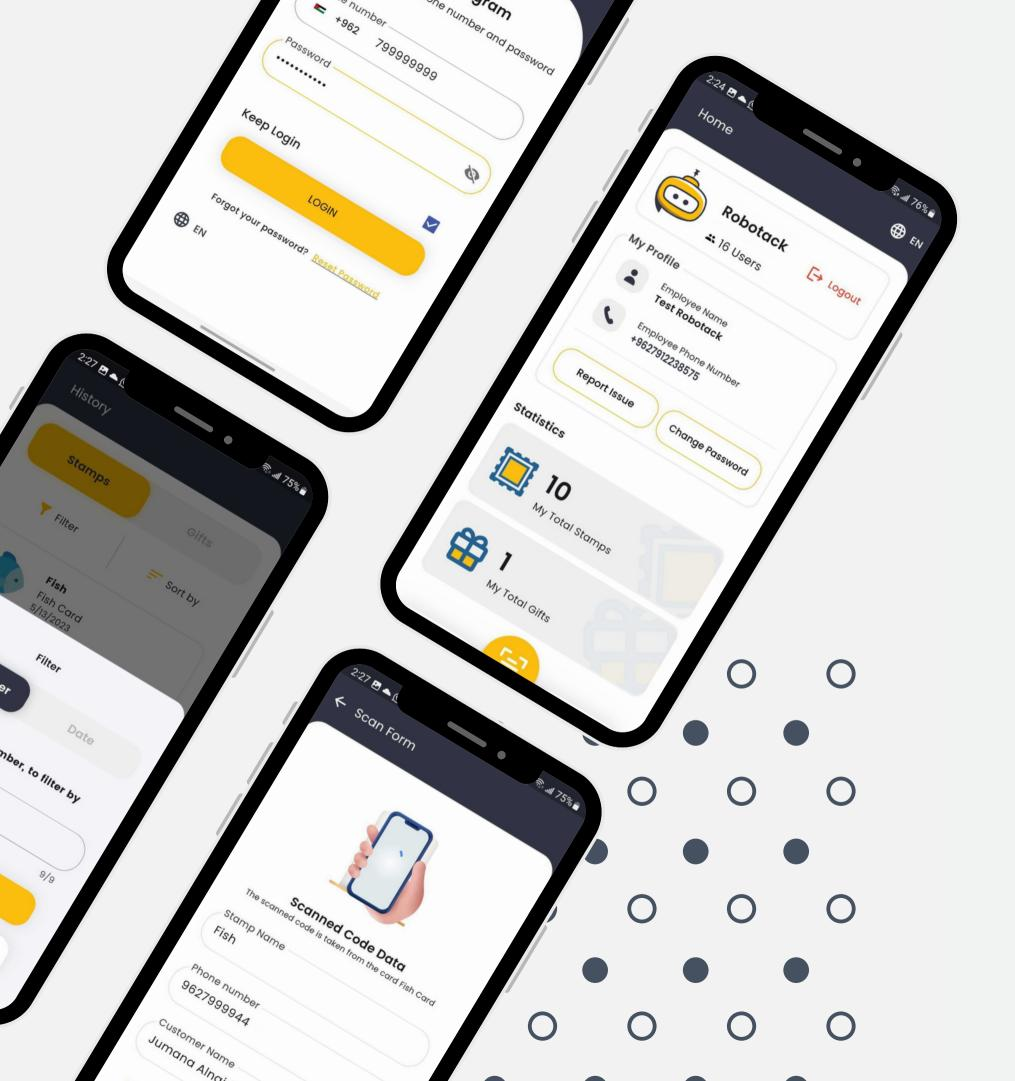
Scan the generated QR codes from the customersa



**Create admins** 



### Submit the scan action

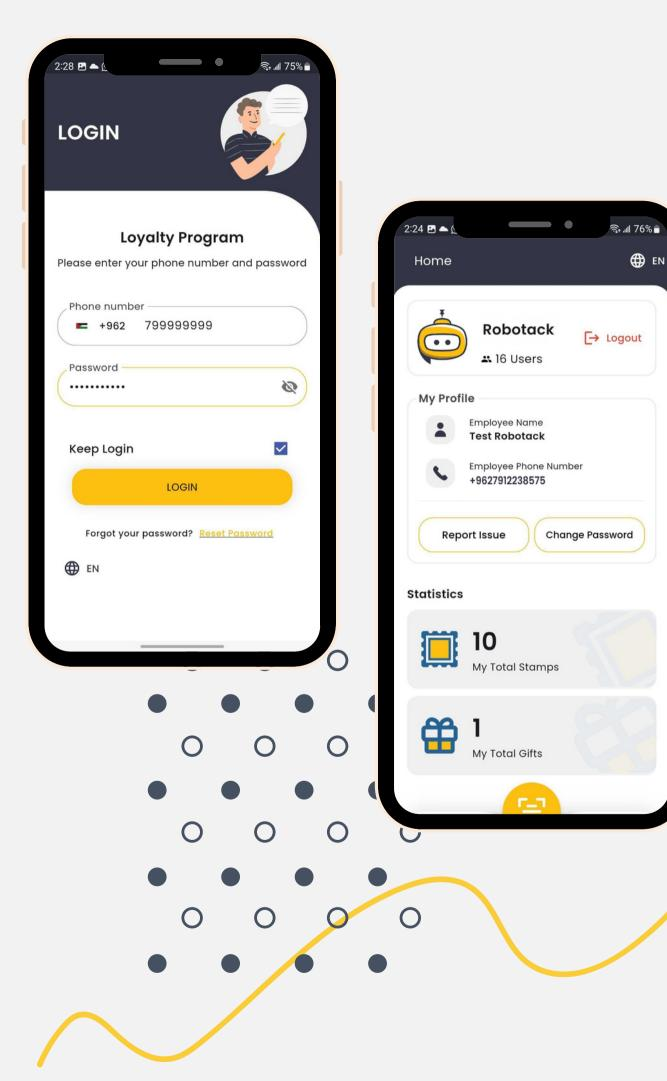




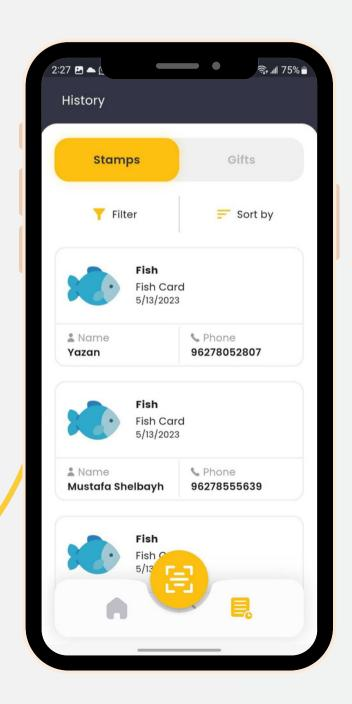
Only admin accounts you've created can log in to the app to scan all generated QR codes and validate them depending on the rules you want

# **MERCHANT MOBILE APP**

### **MERCHANT MOBILE APP**



# THE APP WILL ALLOW THE EMPLOYEE TO



### • STEP ONE

Only created admins through the loyalty stamp admin portal will be allowed to log in.

### STEP TWO

Track the merchant's account statistics

### • STEP THREE

View the history of all stamps & gifts that occurred in the merchant loyalty stamp program

# THE APP WILL ALLOW THE EMPLOYEE TO

•	ST	EP
As	an	opt
em	nplo	bye
QR	CO	de

# • STEP FIVE

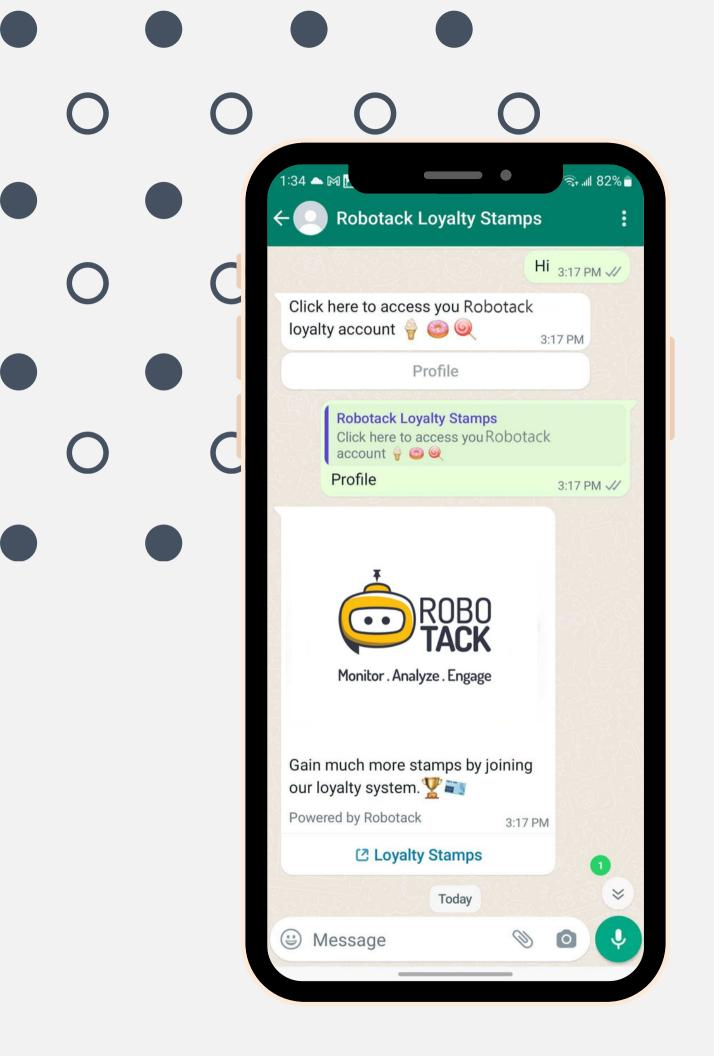
Scan Form		← Scan Form
amp Name		
obo Coffee		
62775987456	)	
ustomer Name		
azan Alsmadi	)	Scanned Code Data
		The scanned code is taken from the card Fish C
Add the reference		Stamp Name
		Fish
voice Number		
5		Phone number
		9627999944
pload Image		002/000044
$\frown$		Customer Name
		Jumana Alnajdawi
Upload Image		
		Stamps
Submit		
Close		
		Submit

# FOUR

tion, you can add a rule to check e location once he scans a generated by a customer

The employee needs to submit the invoice number or/and photo to confirm the stamp/gift claim





# CONNECT TO OUR UNIFIED WHATSAPP BUSINESS ACCOUNT FOR UNLIMITED OFFERS FOR YOUR CUSTOMERS







Presentations are communication tools that can be used as demonstrations.

# **DISPLAY YOUR BRAND NAME**

It's your message, you can customize it as you want

# **BUILD A MSG TEMPLATE**

to let your customers have the smoothest way to access their stamp accounts

# PRESS TO GO

# NEED MORE INFO? CONTACT US





info@robotack.com





Amman, Jordan



www.Robotack.com

